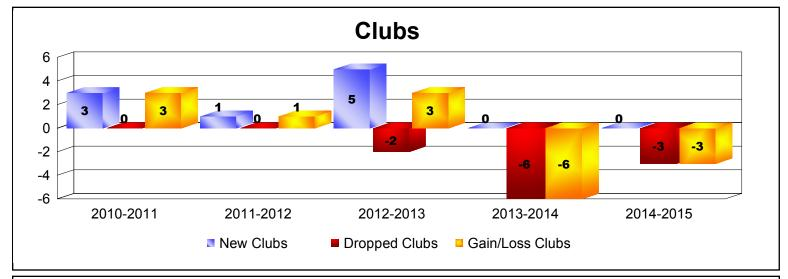
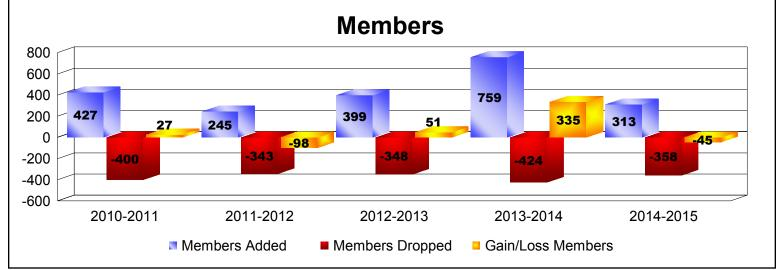
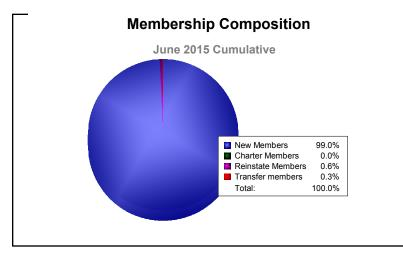
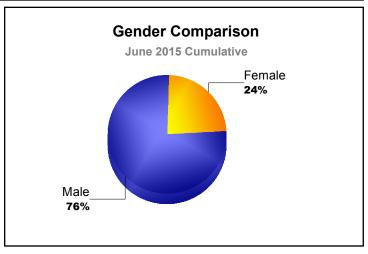
District 333 C
As of June 2015 Cumulative

Year	New Clubs	Dropped Clubs	Gain/ Loss Clubs	New Members	Charter Members	Reinstate Members	Transfer Members	Total Member Added	Total Members Dropped	Gain/ Loss Members
2010-2011	3	0	3	334	87	2	4	427	-400	27
2011-2012	1	0	1	213	24	4	4	245	-343	-98
2012-2013	5	-2	3	281	107	0	11	399	-348	51
2013-2014	0	-6	-6	743	0	2	14	759	-424	335
2014-2015	0	-3	-3	310	0	2	1	313	-358	-45
Average	2	-2	0	376	44	2	7	429	-375	54









MBR0065 Page 1 of 1 7/23/2015 9:10:02AM